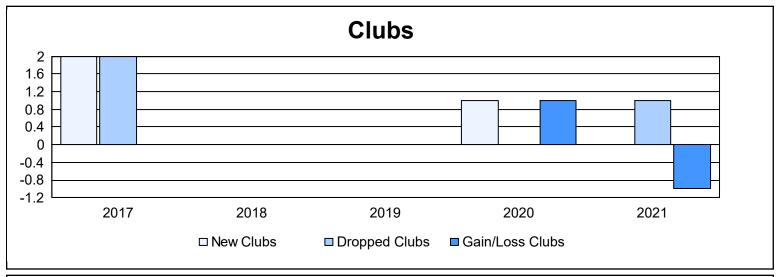
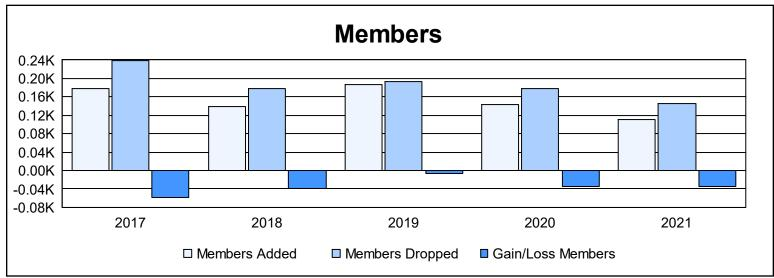
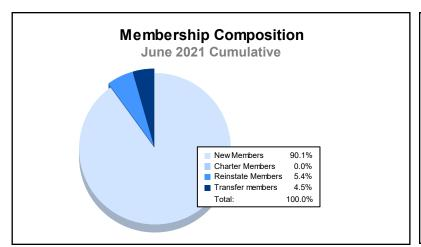
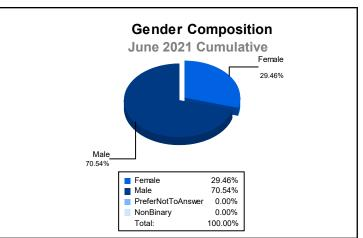
District 37 As of June 2021 Cumulative

Year	New Clubs	Dropped Clubs	Gain/ Loss Clubs	New Members	Charter Members	Reinstate Members	Transfer Members	Total Member Added	Total Members Dropped	Gain/ Loss Members
2016-2017	2	2	0	110	52	6	11	179	238	-59
2017-2018	0	0	0	128	0	3	8	139	179	-40
2018-2019	0	0	0	169	0	12	6	187	193	-6
2019-2020	1	0	1	110	20	6	7	143	177	-34
2020-2021	0	1	-1	100	0	6	5	111	145	-34
Average	1	1	0	123	14	7	7	152	186	-35









MBR0065 Page 2 of 2 5/10/2022 2:55:51AM